





USER MANUAL FOR CRAFTSMEN TRAINING SCHEME (CTS) SCHEME ADMISSION FOR COLLEGE ON SKILL INDIA DIGITAL (SID)

<u>Draft Version</u> (Dated-26 Sept 2023) 1

Draft Version| Private and Confidential- For Internal Circulation Only







Table of Contents

1.	3 2.	3 3.
	34.	35.
	46.	5 7.
	3 8.	9 9.
	2122	

1. Acronyms

SID- Skill India Digital ITI- Industrial Training Institute







CTS- Craftsmen Training Scheme MSDE- Ministry of Skill Development and Entrepreneurship

2. Introduction

The Craftsmen Training Scheme (CTS) trainee lifecycle is currently managed on the NCVTMIS portal by DGT. This portal needs an upgrade to the latest technology and hosting platform. To address this, the Ministry of Skill Development and Entrepreneurship (MSDE) is in the process of designing, developing, and commissioning a new tech-driven platform, Skill India Digital (SID), to oversee the CTS trainee lifecycle.

The transition from NCVTMIS to SID will be carried out in a phased manner. The first task to be introduced on the SID platform will be the uploading of trainee admission data.

3. Intended Audience

All Colleges for the purpose of CTS Admission.

4. System Requirements

You can access Skill India Digital from Android and iOS mobile devices. Our system requirements for these follow below:

- a. Minimum system requirements
 - Browser: Google Chrome (latest version), Firefox, Safari, Edge, or Opera for desktop/laptop
 - A broadband/mobile internet connection with good speed
- b. PC specific requirements
 - iOS 14.0 and above
 - Android 8.0 and above

The Skill India Digital app is available on iOS and Android devices.

5. How to install Skill India Digital app?

a. To install the application, please open the Play Store or the App Store in your device



b. Search for the Skill India Digital







- c. Select the application with the name Skill India Digital (SID)
- d. Install the application on your device
- e. Open the application

Sr. No.	Title	Steps
1	How to install Skill India Digital app?	Open Play Store/App Store >> Search Skill India Digital >> Select the application "Skill India Digital" >> Install the Application >> Open the application

6. How to Login as ITI College in Skill India Digital?

To Login as ITI College on Skill India Digital, follow these steps:-

a. Open the Mobile Application on your device









b. Tap on the top right corner profile icon

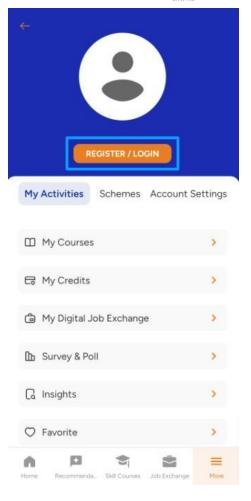


c. Tap on the Register / Login button









d. Select "Partner" option



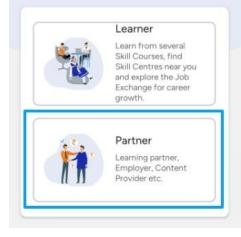




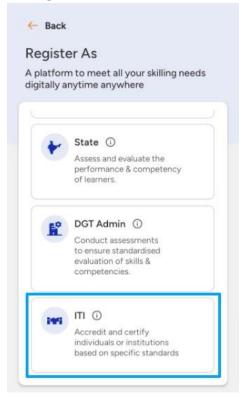
- Back

Welcome to Skill India Digital

A platform to meet all your skilling needs digitally anytime anywhere



e. Select "ITI" option

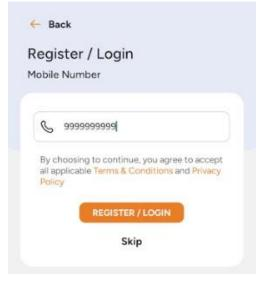








f. Enter assigned Mobile Number and click on "REGISTER/LOGIN" button



g. Enter your four digit account password(Numbers), and then press LOGIN Button

← Back			
Enter y	our pass	word	
Enter your	4-digit acc	ount passv	word
•	•	•	•
Forgot P	assword		
		GIN	
		GIN	

h. You will be successfully logged in as ITI College in the Skill India Digital.

Sr. No.	Title	Steps
2	How to Login as ITI state in Skill India Digital?	Open SID application >> Select profile icon from top right corner >> Click on "Register/Login" button >> Select "Partner" option >> Click on "Login" button in ITI role >> Enter mobile number >> Enter password >> Login successful



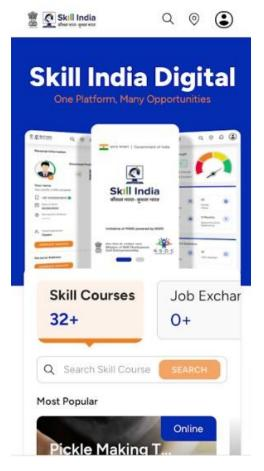




7. How to Change Account Password?

To Change Account Password on Skill India Digital, follow these steps:-

a. Open the Mobile Application on your device



b. Tap on the top right corner profile icon









c. Tap on the Register / Login button

¢	
REGISTER / LOGIN My Activities Schemes Account S	Settings
My Courses	>
🛱 My Credits	>
My Digital Job Exchange	>
D Survey & Poll	>
C Insights	>
♡ Favorite	>
Home Recommenda. Skill Courses Job Exchange	More





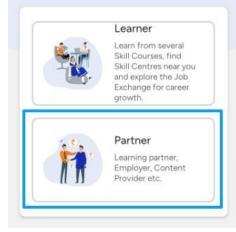


d. Select "Partner" option

← Back

Welcome to Skill India Digital

A platform to meet all your skilling needs digitally anytime anywhere



e. Select "ITI" option

	n to meet all your skilling needs nytime anywhere
-	State ①
	Assess and evaluate the performance & competency of learners.
E.º	DGT Admin 🛈
	Conduct assessments to ensure standardised evaluation of skills & competencies.
141	ITI 🛈
	Accredit and certify individuals or institutions







f. Enter assigned Mobile Number

	ster / Login _{Number}
S	9999999999
	ioosing to continue, you agree to accep plicable Terms & Conditions and Privacy ¥
	REGISTER / LOGIN
	Skip

g. Click on the Forgot Password Option Above LOGIN Button

← Back				
Enter you	r pass	word		
Enter your 4-	digit acc	ount pa	isswor	d
Forgot Pass	word			
	_			
	LO	GIN		







h. You will Receive an OTP(Numbers) through SMS, Enter the OTP and click on VERIFY button

- Back	
Enter One	Time Password
Enter six digit n	umber received on your mobile numbe
01:02	Resend OTP
	ACCESSION OF A
	VERIFY
	Cancel
	Cancer

i. You will be prompted to Set New Account Password Screen, Enter your Desired Password(Numbers) and then click on the CREATE button.

Set Accou	unt Passv	vord	
lease enter c	nly numbers	i -	
Enter Acco	unt Password	đ	
Confirm Acc	count Passwo	ord	
	CRI	EATE	
	Car	ncel	

j. You have successfully changed your Skill India Digital Password







Sr. No.	Title	Steps
3	How to Change Account Password?	Open SID application >> Select profile icon from top right corner >> Click on "Register/Login" button >> Select "Partner" option >> Select "ITI" role card >> Enter assigned mobile number >> Click on Forgot Password >> Enter OTP >> Set new account password >> Click on "Set" button

14



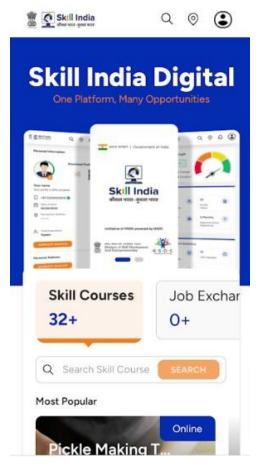




8. How to access ITI Trainee list in Skill India Digital?

Users can access ITI Trainee list in Skill India Digital. In order to do so please follow the below steps:-

a. Open the Mobile Application on your device

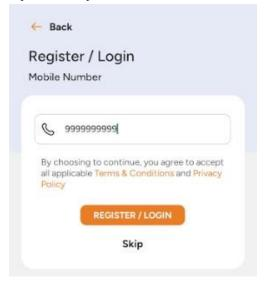








b. Login on the Skill India Digital as ITI College using assigned Mobile Number(Numbers)



c. After login you will be able to see ITI College dashboard

	Skill India	
		NO-Y
Comple Aadhaar		Update Profile \rightarrow
Overview		ITI Trainee
Overview	/	
1		
24		2
Total T	rainee Uploa	ded
14		0.
Total T	rainee Sent	back
10		
Deshboard	ITT Trainee Data	uploaded More







d. Click on "ITI Trainee Data Uploaded" from bottom navigation

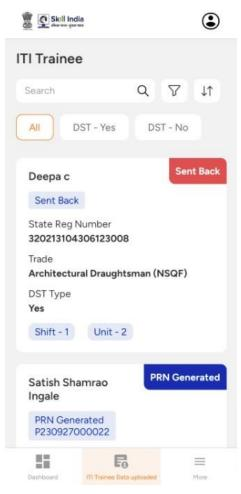
Skill India	٢
	TIONAL SKILL TRAINING TITUTE (WOMEN), MBAI TI Code 2700001
Complete you Aadhaar eKYC	
Overview	ITI Trainee
Overview	
24	ос С
Total Traine	e Uploaded
14	0°*
Total Traine	e Sent back
10	×







e. You will be able to see list of ITI Trainee



18







f. Use filters such as 'Trade', 'Shift', 'Unit', 'DST - YES', 'DST - NO' and 'Sort' to sort trainee list for a personalized experience

Skill India	٢	
ITI Trainee		
Search	Q 𝒴 ↓↑	
All DST	- Yes DST - No	
Deepa c Sent Back	Sent Back	
🖉 🗶 das au par sa		
← Filter		
D Trade	Search Trade Q	
() Shift	trade_name	
₿ Unit		
	C EXCAVATOR OPERATOR (MINING)	
	ELECTRICAL AND ELEC	
	SANITARY HARDWARE	
	CARPENTER	
DOMESTIC PAINTER		
	FOUNDRYMAN	
	GOLD SMITH	
	APPLY	

g. Use search filter to search any specific trainee







Skill Indi	a			٢
ITI Trainee	•			
Search		Q	∇	$\downarrow\uparrow$
All D	ST - Yes	DS	iT - No	
Deepa c Sent Back			Sen	t Back
State Reg N 3202131043				
Trade Architectur	al Draughts	man (I	NSQF)	
DST Type Yes				
Shift - 1	Unit - 2			
Satish Sha Ingale	imrao	PF	RN Gene	erated
PRN Gene P2309270				
Dashboard	IT) Trainee Data	uploaded		More

20







h. Click on the reset button for removing all the filters

← Filter		
Shift-2 (8)		
10 Trade	Search Shift	Q
I Shift	Shift-1	
I Unit	Shift-2	
	Shift-3	
-		
R	APPLY	

Sr. No.	Title	Steps
4	How to access ITI Trainee list in Skill India Digital?	Open SID application >> Login as ITI college >> you will be able to see ITI College dashboard >> Click on "ITI Trainee Data Uploaded" from bottom navigation>> You will be able to see list of ITI Trainee User filter to sort trainee list or search >> Click on "RESET" button to remove filters

9. How to access ITI Trainee details in Skill India Digital?

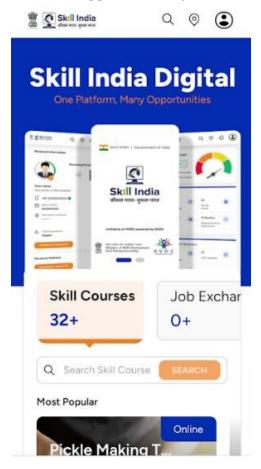
Users can access ITI Trainee details in Skill India Digital. In order to do so please follow the below steps:-







a. Open the Mobile Application on your device



b. Login on the Skill India Digital as ITI College using assigned Mobile Number(Numbers)







	ster / Logi Number	in
C	99999999999	
	plicable Terms &	nue, you agree to ac S Conditions and Pri
	REGIST	ER / LOGIN
		Skip

c. After login you will be able to see ITI College dashboard

	ode
Complete your Aadhaar eKYC	Update Profile 🚽
Overview	ITI Trainee
Overview	
Overview 24	٥ ۲
[R
24	loaded P*
24 Total Trainee Upl	0) /**
24 Total Trainee Upl 14	0) /**

d. Click on "ITI Trainee Data Uploaded" from bottom navigation







	Skill India	
•		(200 m)
Comple Aadhaa	ate your r eKYC	Update Profile \rightarrow
Overview		ITI Trainee
Overviev	v	
24		0 C
Total ⁻	Frainee Uplo	aded
14		P+
Total	Trainee Sent	back
10		8
Dashboard.	ITT Trainee Dat	

e. You will be able to see list of ITI Trainee







Skill Indi	a			٢
ITI Trainee	•			
Search		Q	∇	$\downarrow\uparrow$
All D	ST - Yes	DS	iT - No	
Deepa c Sent Back			Sen	t Back
State Reg N 320213104:				
Trade Architectur	al Draughts	man (I	NSQF)	
DST Type Yes				
Shift - 1	Unit - 2			
Satish Sha Ingale	imrao	PF	RN Gene	erated
PRN Gene P2309270				
Dashboard	Fo ITI Trainee Data	uploaded		More

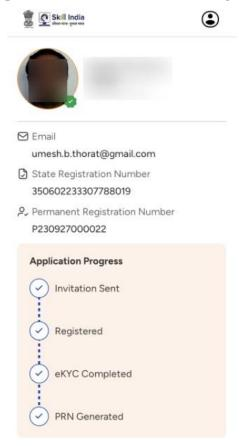
f. Click on the trainee card and you will be able to see trainee details







Prerequisite- Trainee must have PRN generated



Sr. No.	Title	Steps
5	How to access ITI Trainee details in Skill India Digital?	Open SID application >> Login as ITI college >> you will be able to see ITI College dashboard >> Click on "ITI Trainee Data Uploaded" from bottom navigation >> You will be able to see list of ITI Trainee >> Click on the trainee card